

To install the straight guide assembly and trimmer guide assembly

L=450 mm

Holder Assembly



L=255 mm Part No. 256861-8 Part No. 195137-7 2 pieces required







Part No. 123022-4 / 122699-2 Use with Holder Assembly and Rod 8 x2







Size	Part No.	
1/2" (12.7 mm)	763622-4	
12 mm	763628-2	
13 mm	763632-1	

40 V/ 151000

*1 BL4020 2.0Ah

*1 BL4025 2.5Ah

*1**BL4040/F** 4.0Ah

*1BL4050F 5.0Ah

Charging Time





DC40RA

22 min

28 min

45 min

50 min

76 min









110	Holder Assembly












10 mm

1	То	Part No.
	1/4" (6.35 mm)	763803-0 / 763809-8
m)	3/8" (9.53 mm)	763805-6/ 763810-3
,	10 mm	763806-4
	6 mm	763801-4 / 763811-1
	6.35 mm	763808-0
n	0 mm	763804-8 / 763812-9



Guide Rail Adapter (Use with Guide Rail)

Part No. 194579-2

Part No.

199140-0

194368-5 / 191J17-5

199141-8

194925-9 / 194926-7

194367-7

Guide Rail (Use with Guide Rail Adapter)

Length

1.0 m

1.4 m

1.5 m

1.9 m

3.0 m

Clamp Set

Quick type

(Use with Guide Rail)

Part No. 199826-6

Push clamp type

Part No. 1913K5-7

Templet Guide

(For fast production of

Standard type Part No. 194385-5



	I A	
	+ B -	
Œ		

Standard Charging	RP001GZ 1
DC40RC	
FI	Variable Speed
	(FAX) Brake
30 min	Constant Speed
38 min	Soft Start
67 min	Dust Collection
85 min	≣ D Built-in Job Ligi
	Anti-restart fun
170 min	Carrying Case

BL4080F 8.0Ah *1 Recommended battery

Cordless Router

763807-2

P001G7 127 nm (1/2")

KP	UU IGZ 12.7 m
W	Variable Speed
(ERAKE)	Brake
CONSTANT	Constant Speed
11 2007 1830AT	Soft Start
K	Dust Collection
$\overline{}$	Built-in Job Light
0	Anti-restart function

4.0 kg (BL4020) - 5.2 kg (BL4080F) RP001GZ: Battery & charger are sold separately

Dimensions (L x W x H) 135 x 275 x 288 mm

 $Collet\ cone\ 1/2"\ (763622-4),\ collet\ nut\ (763629-0),\ holder\ assembly\ (122G61-3),\ dust\ nozzle$ ass'v (122850-4), templet guide 16 (345387-6), collet sleeve 6.35 (763809-8), collet sleeve 9.53 (763810-3), wrench 8-24 (781034-9), chip deflector (4130A9-4), rod 8 (256861-8), straight guide (342428-9)

B (mm) C (mm)

11.5

13

13

20

13

13

13

13

15

13

13

9.5

11

12

12.7

17

16

20

24

27

29

30

40

7.7

9

10

11

14

14.5

18

22

24

25

27

37

12.7 mm (1/2")

150 x 130 mm

 $6.3 \, \text{m/s}^2$

92 dB(A)

100 dB(A)

60 mm (2-3/8") 8,000-25,000 min Part No.

164379-4

164775-6

164388-3

164776-4

165366-6

193043-0

164393-0

165364-0

164470-8 / A-86212

163080-8

164471-6

164472-4 / 165046-4

344364-5 / 345387-6

Collet size

Base size

Plunge capacity No load speed

Vibration level

Sound pressure level Sound power level

CÔNG TY TNHH MAKITA VIỆT NAM NO 45-6 Block 16, 181.1-2 Bloong số 3, NCN VSIP IL P, Hola Phú, TP, Thiú Đầu Mặt, Binh Duong BT. 0274 362 8338 - Faix 10274 362 8339 - Website: www.makita.com.um TRUNG TÂM DỊCH VỤ KHÁCH HÀNG TRUNG TÂM DỊCH VỤ KHÁCH HÀNG

Kho 5, Số 1, Đường Số 6, KCN - DT - DV VSIP Bắc Ninh, P. Phú Chẩn, TP, Từ Sơn, T, Bắc Winh, DT: 0222 376 5942 Fax: 0222 376 5941 CHÍ NHÁNH HÀ NÔI

CHI NHÁNH CTY TNHH MAKITA VN TAI MIỀN BẮC TRUNG TÂM DỊCH VỤ KHÁCH HÀNG CHI NHÁNH CẦN THƠ

TRUNG TÂM DỊCH VỤ KHÁCH HÀNG CHI NHÁNH HẢI PHÒNG

TRUNG TÂM DỊCH VỤ KHÁCH HÀNG CHI NHÁNH HỒ CHÍ MINH Số 12 Trịnh Văn Cấn, P. Cầu Ông Lãnh, Q. 1, TP. Hồ Chi Minh ĐT: 0283 821 5191

Cordless Router RP001G 12.7 mm (1/2")

ששאונייי

makita





Net weight

■ Battery: BL4025

Work amount

Work amount on a single full battery charge

About $80 \, \text{m}$

- 1,000 mm MDF was cut
- ø12 mm straight bit and at a cutting depth of 6 mm
- Battery: BL4040

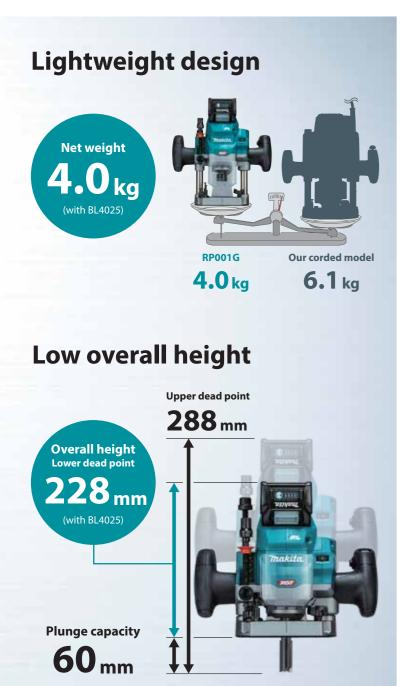


The State of the S



High power similar to corded models

Excellent combination of high efficiency and lightweight design









Enables easy depth locking.



3 stage cut depth adjustment

Select the stopper screw by rotating the stopper base.




Shaft lock

The flat-top design provides stability, making bit changes easier.



LED job light

A press of the Lock-off button turns the tool on in the standby mode and with the LED job light on for better view of the cutting position



Can be connected to Vacuum with Dust nozzle and Hose.



Soft start and soft brake

Prevents damage to the workpiece material due to recoil.

Compatible with 12 mm or 1/2" Collet chuck





(aVtrama Dratastian Tashnalagu)

